



# For quicker, hassle-free school payments, try Qkr! today

Available Monday, Wednesday & Friday. Orders in by 8am on the day.

Introducing Qkr! (pronounced 'quicker') by Mastercard, the secure and easy way to order and pay for school items from your phone at a time and place that suits you.

#### With Qkr you can:

- Order and pay for your child's lunches, reducing the need to bring cash to school;
- Pay for a variety of school items;
- See your receipts on the app and get them sent by email if required.



## Getting started is easy - try it yourself today

#### Step 1 Download Qkr!

on your Android phone or iPhone. iPad users can download iPhone app





#### Step 2 Register

Select your Country of Residence as 'Australia' and follow the steps to register

## Step 3 Find our school

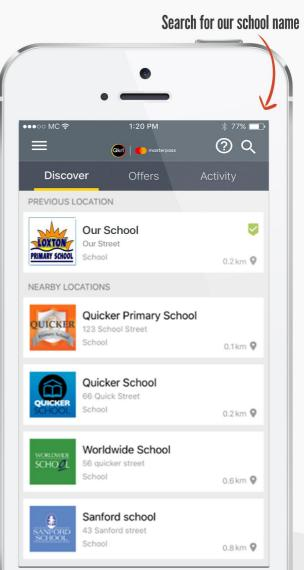
Our school will appear in 'Nearby Locations' if you're within 10kms of the school, or search for our school by name.

## Step 4 Register your children

When first accessing our school you will be prompted to add a student profile for your child. This allows you to make orders and payments for them. If you have made a purchase you can select our school from 'Previous Location'

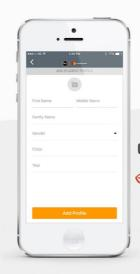


If you're within 10 kms of the school, you can select our school from 'Nearby Locations'



## Add your children's details in Student Profiles







Manage each child's details in **Student Profiles** 

#### Order meals

Select a menu from our canteen



Tap the green box to view your receipt or to cancel an order



Select a date for a child and order a meal

Add each

Tap 'Repeat order' to copy all paid orders from one week to the next



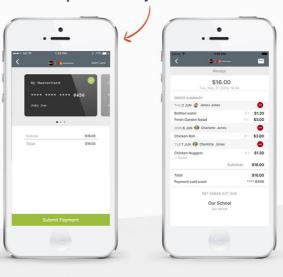
the child you are ordering for

Tap 'Checkout' then confirm and pay

## Making payments



## Add up to 5 cards to your wallet



At checkout select which card to pay with.

Pay with any cards accepted by the school.

Once your payment is approved you can continue to the home page, or view your receipt.